# MT1840





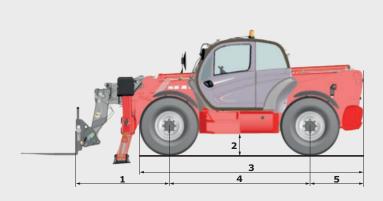
# **TECHNICAL DATA SHEET**

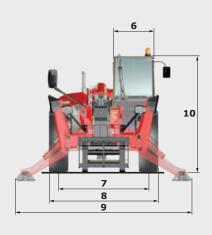






	MT 1840	MT 1840 A	MT 1840 H	MT 1840 HA	
Lifting					
Max. capacity		400	0 kg		
Max. lifting height	17.55 m				
Reach at max. height	0.92 m				
Break-out force with bucket	7900 daN				
Unladen time	<u></u> '				
Lifting	17.3 secs	18.0 secs	17.3 secs	18.0 secs	
Lowering	12.7 secs	14.4 secs	12.7 secs	14.4 secs	
Extension	16.1 secs	17.9 secs	16.1 secs	17.9 secs	
Retraction	15.6 secs	16.5 secs	15.6 secs	16.5 secs	
Crowd		5 s	ecs		
Dump	4 secs				
Tyres	400/80-24				
Braking	multiple-disk brake with oil bath on front and rear axles				
Engine	PERKINS - STAGE 3B				
Туре	854E-34TA				
Cubic capacity	3400 cm <sup>3</sup>				
Power	102 HP/75 kW				
Max. torque	420 Nm - 1400 rpm				
Injection	direct				
Cooling	water				
Laden drawbar pull	1025	10250 daN -			
Transmission			octatic		
Reversing shift	· ·				
Number of gears (forward/reverse)	electrohydraulic control 4/4 3/3				
Max. travel speed					
(may vary according to applicable regulations)		27	kph		
Hydraulics					
Pump		gear type with flow splitt	ter - 170 l/min - 270 bar		
Capacities		godi cypo man non opiici	270 1711111 270 541		
Hydraulic oil	175				
Fuel	140				
Unladen weight (with forks)	11700 kg	12650 kg			
Dimensions	11700 Ng	12000 Ng	11500 Kg	12-130 kg	
1. Front wheel centre to carriage		2 0.	4 m		
2. Ground clearance	0.42 m				
3. Overall length to front tyres	4.89 m				
4. Wheelbase	3.07 m				
<b>5.</b> Rear wheel centre to rear face	1.16 m				
6. Overall width of cab	0.89 m				
7. Inside tyre width	0.89 m				
8. Overall width	2.42 m				
9. Overall width (stabilizers lowered)	3.79 m				
10. Overall height	2.45 m				
Turning radius (over tyres)	4.01 m				
Frame levelling	+/- 9° 12°/114°				
Carriage rotation (crowd/dump)		12°/	114~		
Noise and vibration			ID.		
Noise at driving position (LpA)	82 dB				
Environmental noise (LwA)	106 dB				
Vibration to whole hand/arm	<2.5 m/s <sup>2</sup>				
Vibration on driver's body	0.985 m/s <sup>2</sup>				



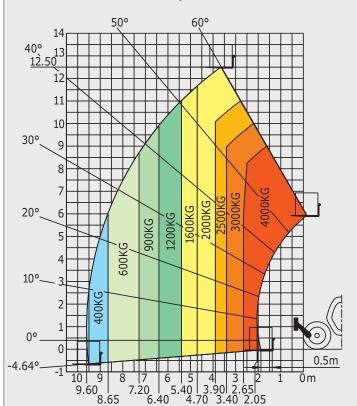




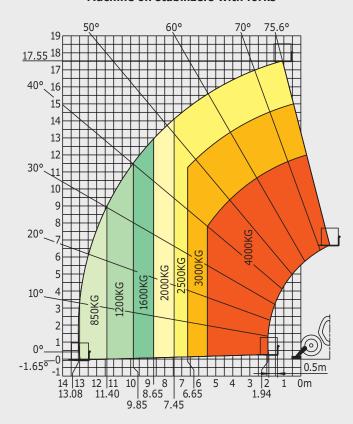
## **Rough Terrain Load Chart**

standard EN1459 B

#### Machine on tyres with forks

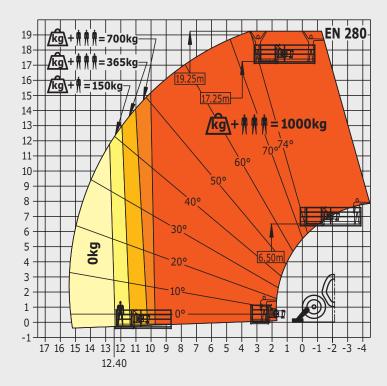


#### Machine on stabilizers with forks



### Machine on stabilizers with platform

(MT 1840 A and MT 1840 HA versions)



This brochure describes versions and configuration options for Manitou products which may be fitted with different equipment. The equipment described in this brochure may be standard, optional or not available depending on version. Manitou reserves the right to change the specifications shown and described at any time and without prior warning. The manufacturer is not liable for the specifications spiene. For more information, contact your Manitou dealer. Non-contractual document. Product descriptions may differ from actual products. List of specifications is not comprehensive. The logors and visual identity of the company are the property of Manitou and may not be used without authorisation. All rights reserved. The photos and diagrams contained in this brochure are provided for information only.

MANITOU B FS 4. Limited company with board of directors - Share capital: 39,547,824 euros - 857 802 508 RCS Nantes

